

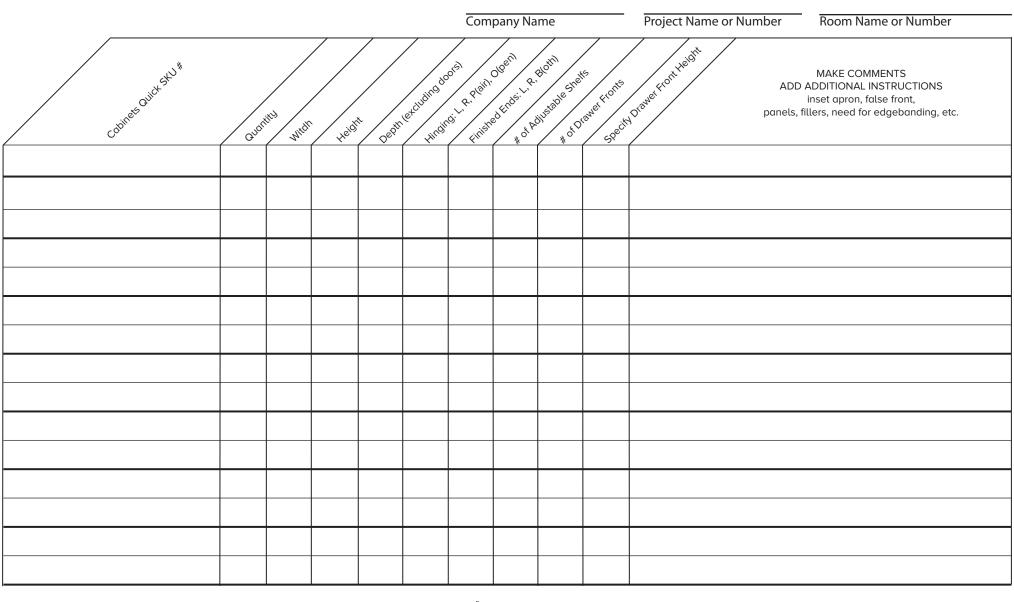
KITCHEN ORDER FORM •

FREE QUOTE REQUEST

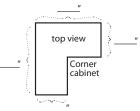
* MUST BE NOTED OR MAY CAUSE DELAY TO QUOTE

* COMPANY NAME: * CONTACT ADDRESS: BY SELECTING THIS OPTION CABINETS QUICE	* PHONE:	EMAIL	:
BY SELECTING THIS OPTION CABINETS QUIC			
		* PROJECT STATUS:	GENERAL BIDDING PROJECT IN PROGRESS
ONLY DOOR MATERIALS WILL NEED TO BE S		TRUCTION STANDARDS <i>(CQ L</i>	DEFAULT)
DISCLOSURE: All quotes and drawings are Cabinets Quick's proquote a deposit will be required. CQ defaults are designed to give CQ defaults. For upgrades or any additional instructions regarding	e you a configuration that will serve well for most	applications. The Rest of options displ	per quote will be allowed. For more than 2 changes per ayed here are not upgrades but are alternatives to the
A) PROVIDE DOORS, FILLERS, CEILING SCRIBE YES NO If YES please select from the options bellow:			
SLAB DOORS ☐ Melamine (American Laminates, Egger, Cleaf, etc.) color ☐ High Gloss Coating (Stylelite, etc.) color ☐ Matte Finish (Fenix, Stylelite, etc.) color ☐ Prefinished Wood Veneers (Shinnoki, Lignapal, etc.) color ☐ Unfin. Wood Veneers (Rift Cut White Oak, Walnut, etc.) color ☐ 1 PC. MDF Slab Door ☐ 2S Paint Grade ☐ 1S/1S White Liner	■ 5 PC. SHAKER DOORS ■ Melamine (American Laminates, Egger, Cleaf, color ■ Matte Finish (Fenix, Stylelite, etc.) color ■ Unfinished Wood Veneers (Rift Cut White Color ■ 1 PC. MDF ROUTED SHAKER DOORS When selected this door type please specify from below is required for your project: ■ 2S Paint Grade ■ 1S/1S White Liner	etc.) Melamin color Matte Fir color Dak, Walnut, etc.) Unfinisher color Color	RER GLASS DOORS e (American Laminates, Egger, Cleaf, etc.) nish (Fenix, Stylelite, etc.) ed Wood Veneers (Rift Cut White Oak, Walnut, etc.)
B) CABINETS MATERIALS D) PROVID	E DRAWERS E) CA	BINETS CONSTRUCTION	F) OTHER FEATURES
☐ Custom (Gray Melamine, Linenetc) color (CQ DE	select from the followings: titic Birch Dovetail Construction FAULT) Top: 3/8 Other		DELIVER THE PROJECT YES NO (WILL CALL - CQ DEFAULT) *Shipping price will be determined after finished job is weighed. ASSEMBLED PROJECT YES (CQ DEFAULT)
C) EDGEBANDING Doveta	il Construction Bottom:	O" (CQ DEFAULT)	□ NO (FLAT STACKED)
CABINET BOX FACE ☐ Match Cabinet Material (CQ DEFAULT) ☐ Upgrade to Match Door ☐ Grade	efin Maple Dowel Construction B) WALL AND TA all Construction Top: 1/8' Other Bottom:	B) WALL HUNG UPPER AND TALL CABINETS Top: 1/8" (CQ DEFAULT) Other Bottom: 0" (CQ DEFAULT) Other cabinet bottom	GRAIN MATCH YES (CQ DEFAULT) NO LIGHT VALANCE YES (Valance molding under the cabinet) YES (Recessed bottom behind the doors) NO (CQ DEFAULT)





Use this area to give us additional information and details as needed. NOTE: Provide INSIDE CLEAR dimensions or send sketch/CAD drawings for custom cabinets.

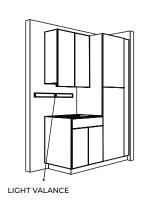




FILLERS (PER CABINET)

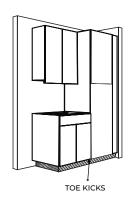
- Standard filler width will be 2". CQ will ship 1" oversize fillers. You will be getting 3" fillers to be cut on field.
- Fillers material will match the door material. Will also match the door height including the reveals.
- Fillers will be finished on all 4 sides.
- Is intended to be flush with the cabinet door. All wooden parts needed f or installation will be provided. (3M panel adhesive and 3M tape not provided - see filler instructions)

LIGHT VALANCE



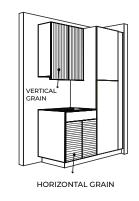
- Light Valance is typically a 2" space on the bottom of the cabinet intended to cover and hide the under-counting lighting.
- There are several ways to do a light valance. Consult our experts for more information.
- CQ will not provide liaht valance unless specified.

TOE KICK PARTS



- Standard height is 4".
- Toe kick heights in prints are reflected from finish floor height.
- The 4" Plastic Lea Levelers can be adjustable from 3 3/4" up to 6".
- CQ default to install toe bases on the finished floor.

GRAIN MATCH



- Grain will continue across cabinet doors per cabinet only.
- Options available: vertical and horizontal grain.
- CQ default is vertical grain match.

CABINET DRILL LINE (BORE)

- CQ default is bore by opening.
- Other option available only by request: bore only required holes (5 holes per shelf).



HINGES & HINGE PLATES

- CQ default is to provide soft-close hinges with all ordered doors.
- CQ reserve the right to supply and select any hardware that we deem appropriate.

DRAWER GUIDES

- CQ default is to provide soft-close guides with all ordered drawer cabinets.
- CQ reserve the right to supply and select any hardware that we deem appropriate.

STANDARD BASE CABINETS **TOP DRAWER BASE CABINETS DRAWER BASE CABINETS** B:1DWR-1SH-1DR B:1DWR-2RO-1DR B:1DWR-TR-1DR B:2DWR-1SH-1DR B:2TDWR-2BM B:PO-MET1DR B:1SH-1DR B:1SH-1DR B:1SH-1DR B:3DWR B:4DWR B:2DWR **PULL OUT CABINETS** SINK FALSE FRONT CABINETS **CORNER BASE CABINETS** B:BL-LEMANS245L BASE:90C-1DREVO B: PO - WDKNIFE B:90CL-1SH-1DR B:BL-1SH-1DR B:90CL-LS-1DR B: PO CQ 3 B:SINK-1DR B: PO CQ 2 B:FF-1DR STANDARD WALL CABINETS **VERTICAL LIFT WALL CABINETS** STANDARD TALL CABINETS **PULL OUT TALL CABINETS TB** STANDARD TALL CABINETS TB T:1FS-2SH-4RO-2DR-TB W:V-1SH-1DR T:PO-1FS-1SH-2DR-TB W: BL-2SH-1DR W:2SH-1DR T:3SH-4RO-1DR T:1FS-4SH-4DR-TB W:V-1DR T:5SH-1DR V:POWDGROOMING-1DR **VANITY CABINETS** V:FF-2LDWR-1DR APPLIANCE CABINETS V:S INKFF-1DR V:1SH-1DR V:3DWR V:2DWR V:B:CTFF-2DWR B:MICRO-NDR B:MICRO-1DR V:PENCIL B:GARB-1DR B:GARB-1DWR-1DR T: FRIDGE FRONT PANEL O:1FS-1DW-2DR M:1F-1SH-2DR O:1FS-2DRTB WH:V-1DR R:V-1DR R:2DR PANEL **FILLERS AND PANELS** TOE KICK LIGHT VALANCE **DOUBLE JISLAND** L APPLIED END J APPLIED END DOOR PANEL CROWN FINISH END FILLER